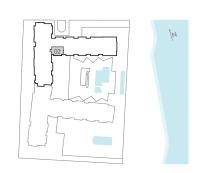
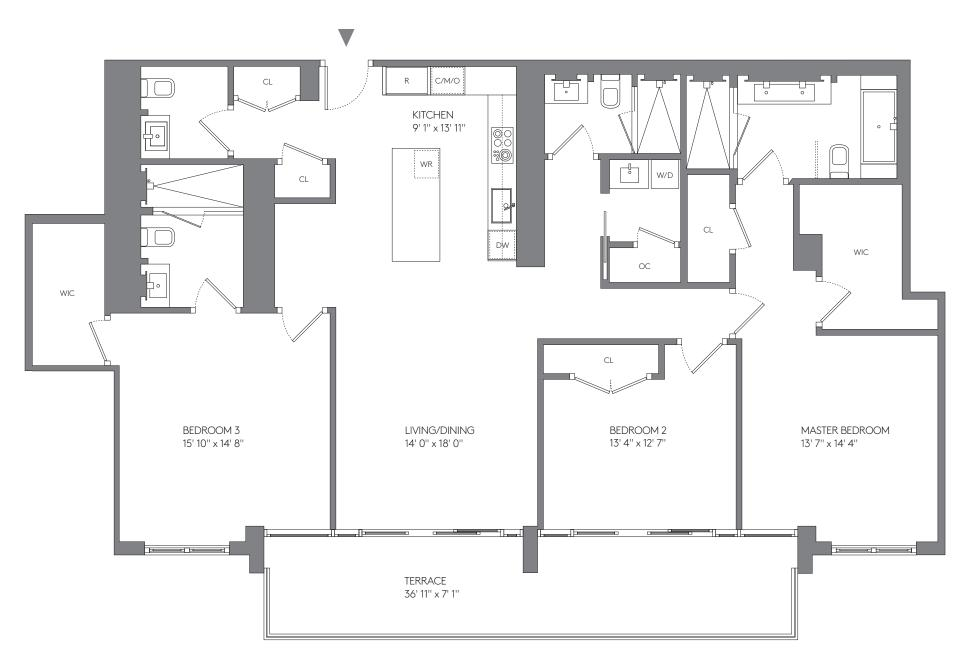


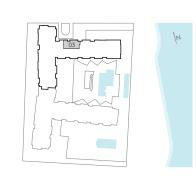
| AREA | SQ FT | SQ M |
|----------|-------|-------|
| INTERIOR | 1,950 | 181.2 |
| TERRACE | 262 | 24.3 |
| TOTAL | 2 212 | 205 5 |

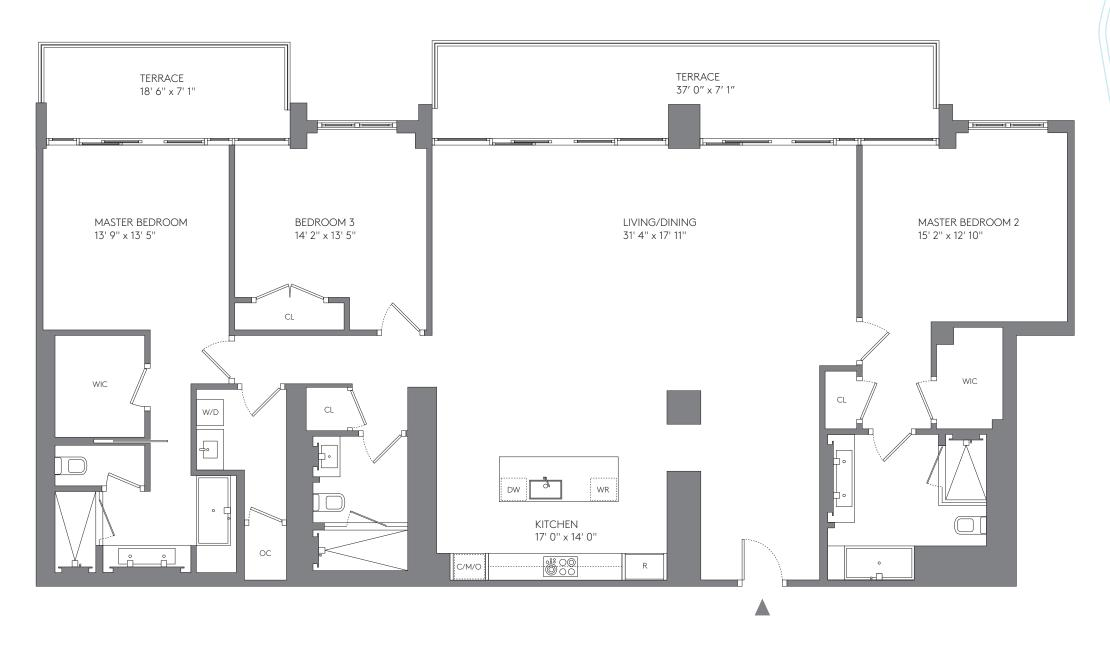




| | | 3 BATHROOMS |
|--------|----------|----------------------|
| \cup | DEDITOOM | J D/ ((OO) 1 |

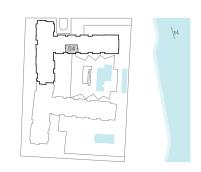
| AREA | SQ FT | SQ M |
|----------|-------|-------|
| INTERIOR | 2,448 | 227.4 |
| TERRACE | 394 | 36.6 |
| TOTAL | 2,842 | 264.0 |

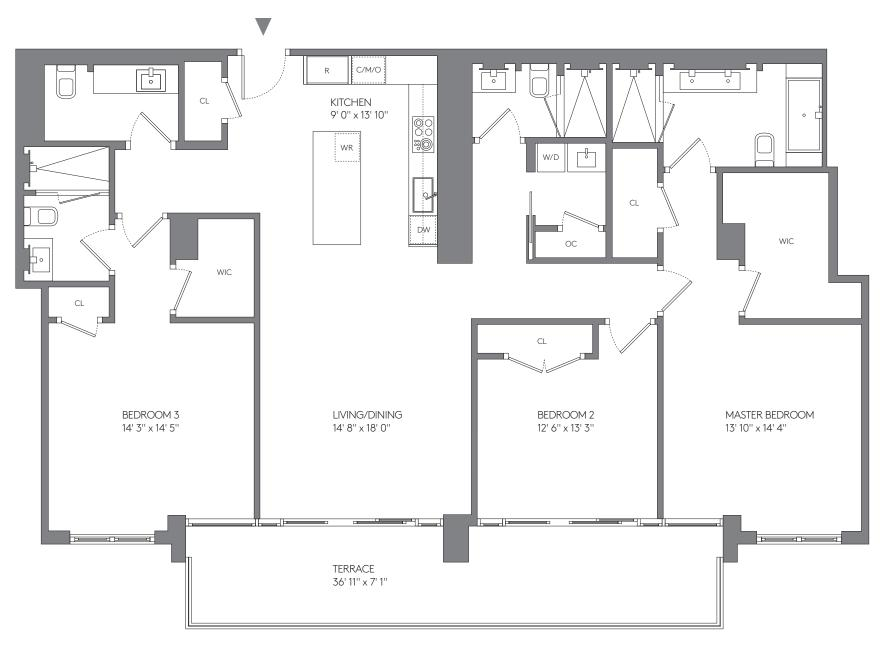






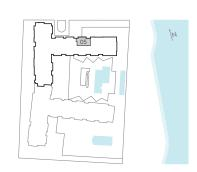
| AREA | SQ FT | SQ M |
|----------|-------|-------|
| INTERIOR | 1,907 | 177.2 |
| TERRACE | 262 | 24.3 |
| TOTAL | 2,169 | 201.5 |

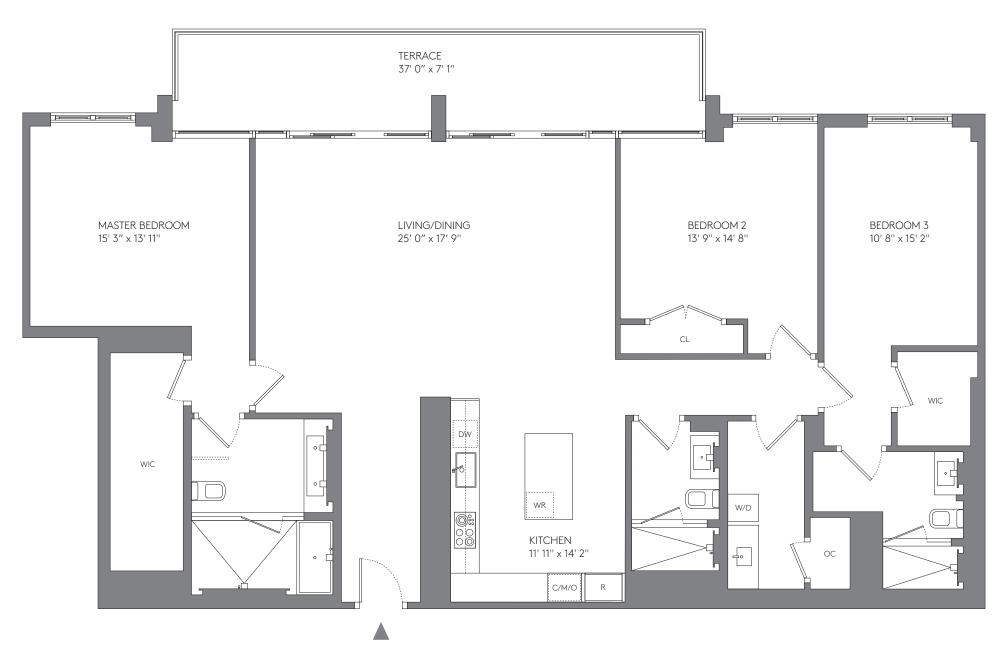






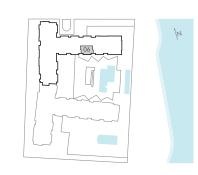
| AREA | SQ FT | SQ M |
|----------|-------|-------|
| INTERIOR | 2,149 | 199.6 |
| TERRACE | 262 | 24.3 |
| TOTAL | 2 411 | 223.9 |

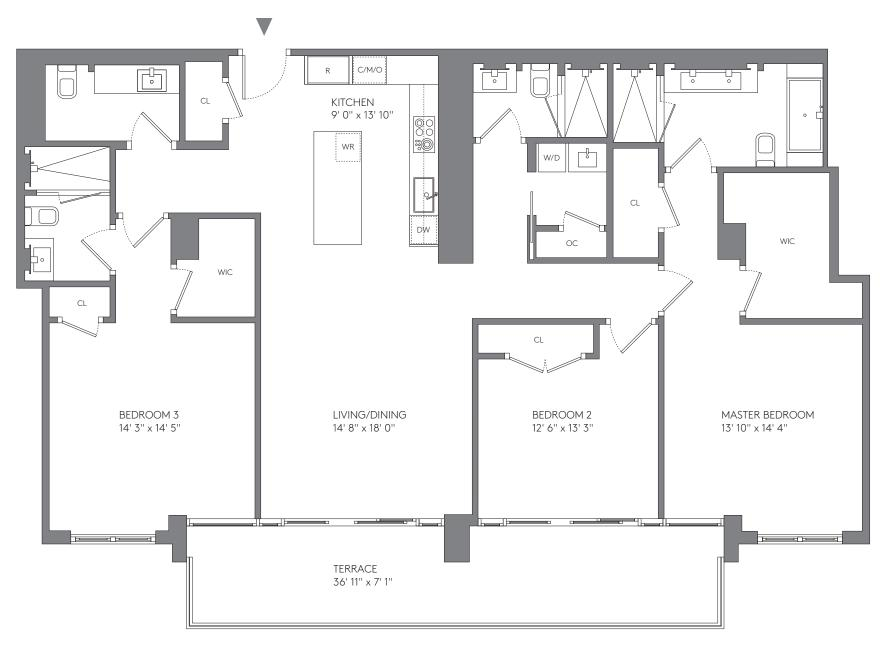






| AREA | SQ FT | SQ M |
|----------|-------|-------|
| INTERIOR | 1,907 | 177.2 |
| TERRACE | 262 | 24.3 |
| TOTAL | 2,169 | 201.5 |

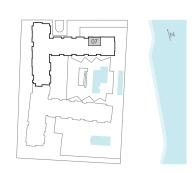


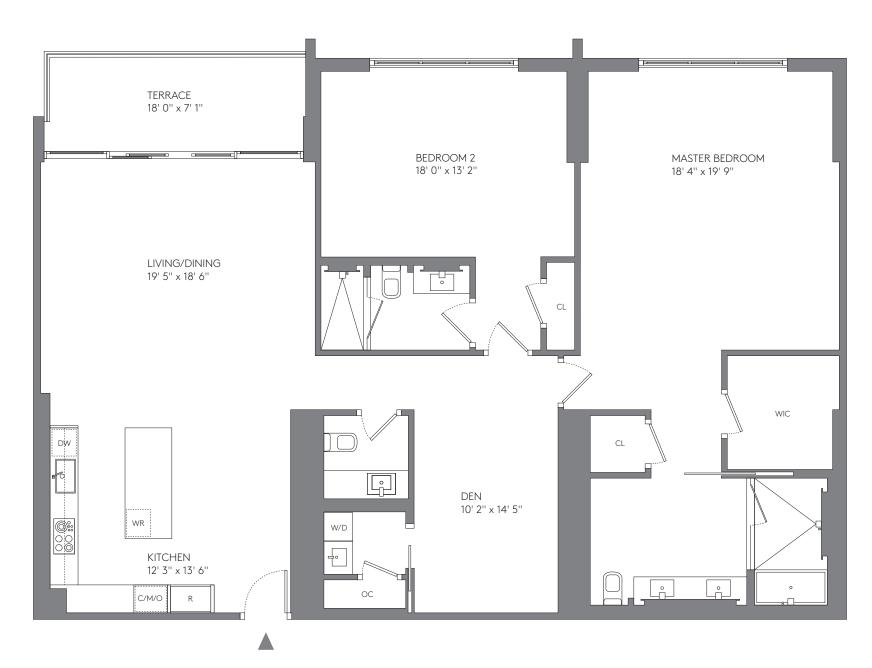




1607

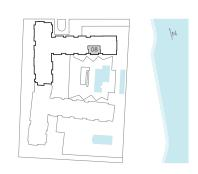
| AREA | SQ FT | SQ M |
|----------|-------|-------|
| INTERIOR | 2,143 | 199.1 |
| TERRACE | 127 | 11.8 |
| TOTAL | 2 270 | 210.9 |

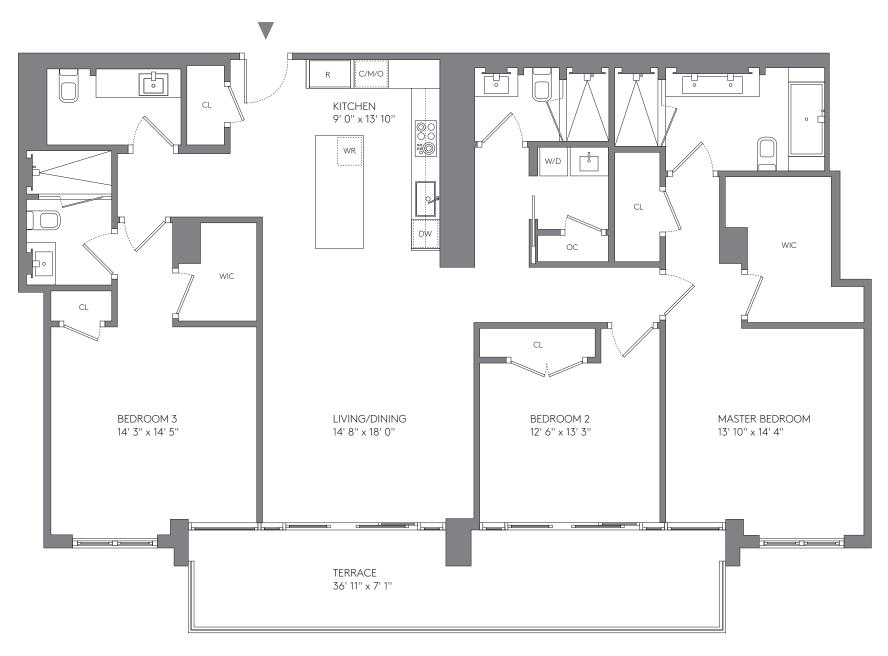






| AREA | SQ FT | SQ M |
|----------|-------|-------|
| INTERIOR | 1,907 | 177.2 |
| TERRACE | 262 | 24.3 |
| TOTAL | 2.169 | 201.5 |

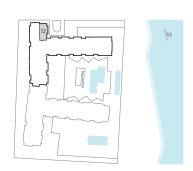


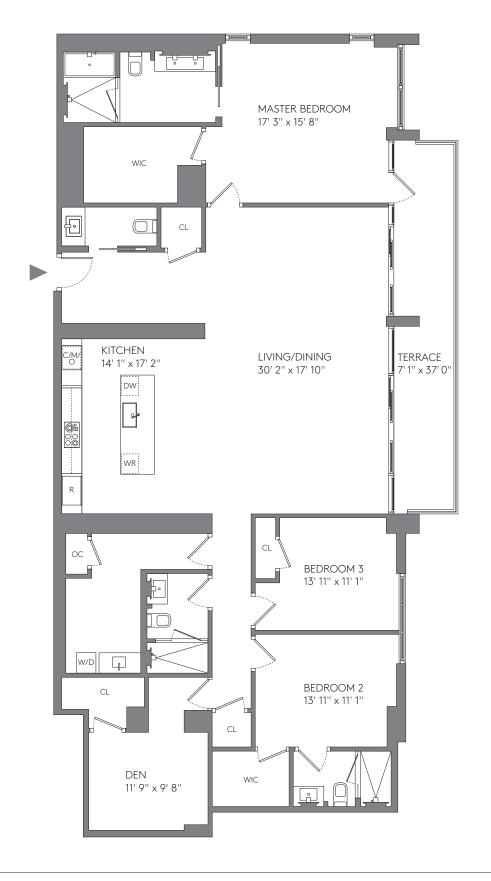




3 BEDROOMS 3½ BATHROOMS DEN

| AREA | SQ FT | SQ M |
|----------|-------|-------|
| INTERIOR | 2,548 | 236.7 |
| TERRACE | 262 | 24.3 |
| TOTAL | 2,810 | 261.0 |



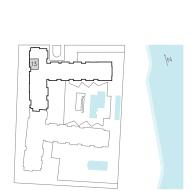


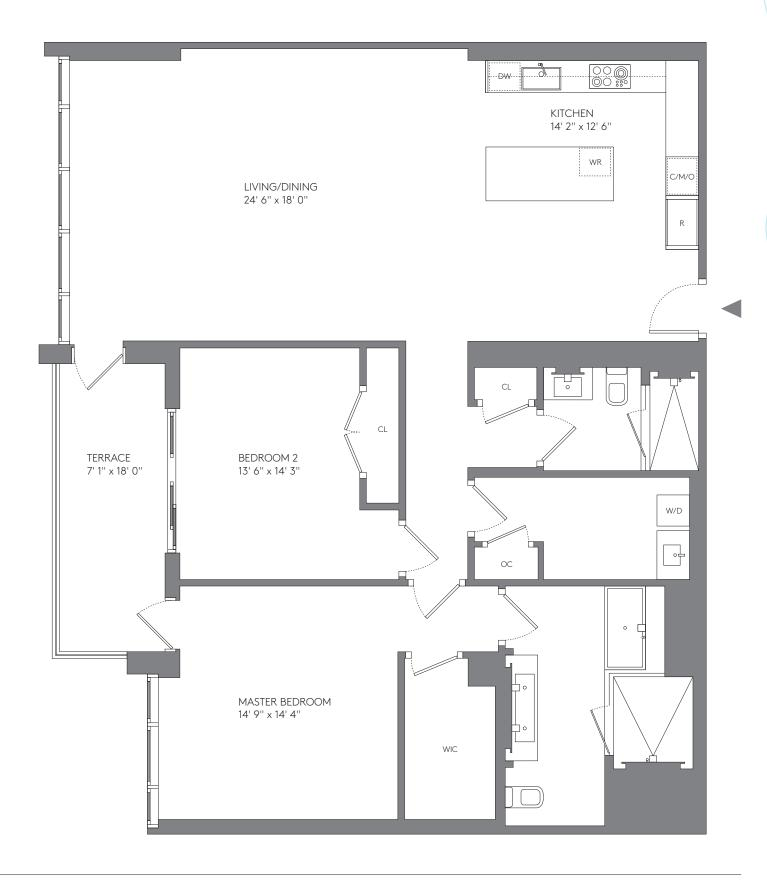


PENTHOUSE 1 1 THOTEL & HOMES SPRUTTY BEACH

2 BEDROOMS 2 BATHROOMS

| AREA | SQ FT | SQ M |
|----------|-------|-------|
| INTERIOR | 1,740 | 161.7 |
| TERRACE | 128 | 11.9 |
| TOTAL | 1,868 | 173.6 |



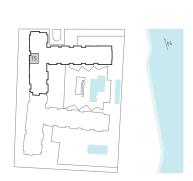


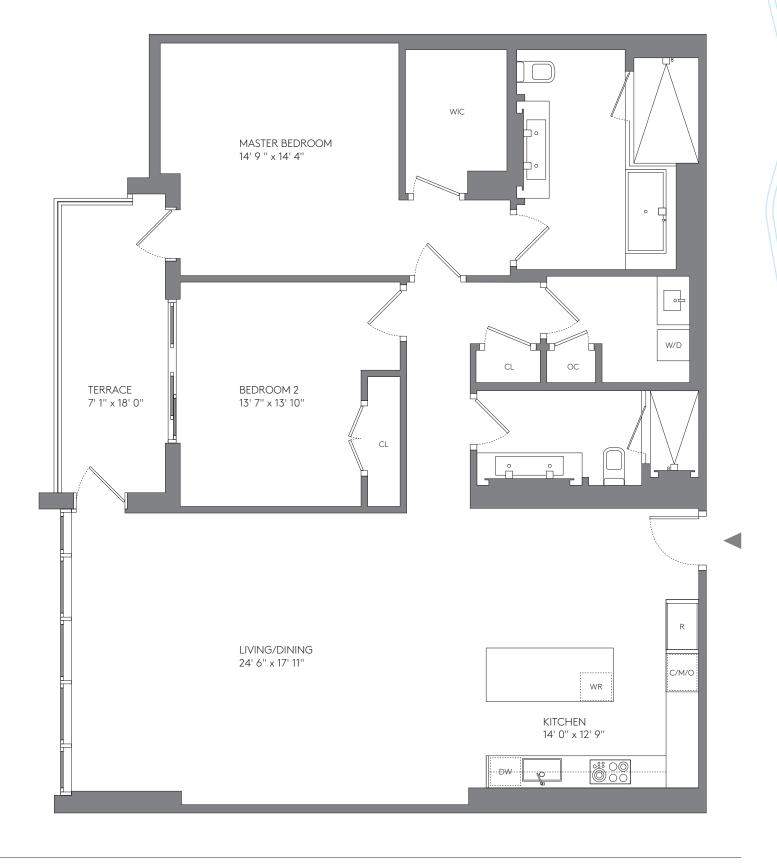
HOTEL & HOMES

PENTHOUSE 1615

2 BEDROOMS 2 BATHROOMS

| AREA | SQ FT | SQ M |
|----------|-------|-------|
| INTERIOR | 1,694 | 157.4 |
| TERRACE | 128 | 11.9 |
| TOTAL | 1,822 | 169.3 |

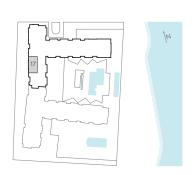






3 BEDROOMS 3½ BATHROOMS DEN

| AREA | SQ FT | SQ M |
|----------|-------|-------|
| INTERIOR | 2,781 | 258.4 |
| TERRACE | 255 | 23.7 |
| TOTAL | 3,036 | 282.1 |

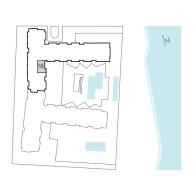


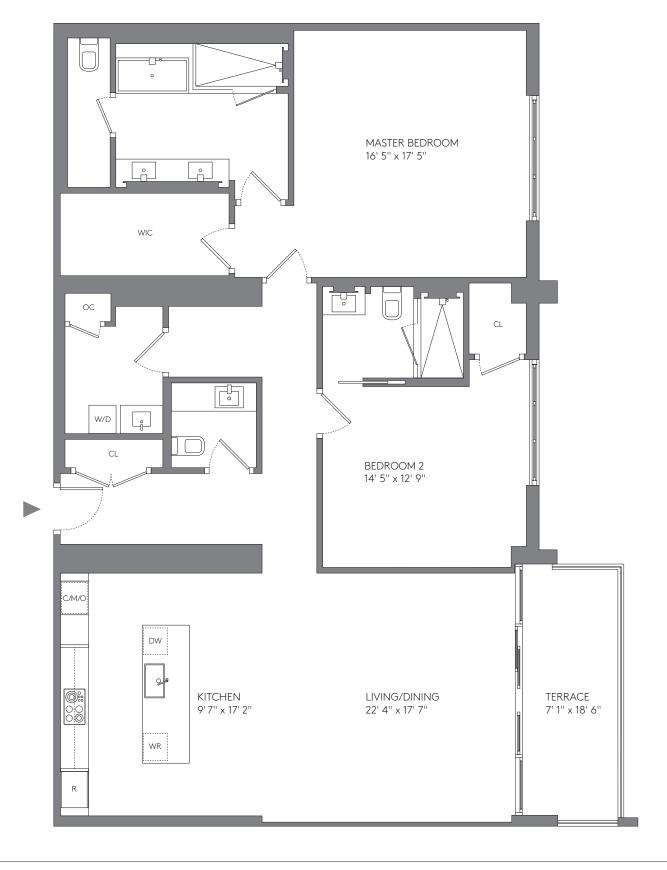
KITCHEN 9' 7" x 17' 6" WR LIVING/DINING 29' 2" x 17' 7" DW TERRACE BEDROOM 2 W/D 13' 7 " x 16' 0" 7' 1" x 36' 0" DEN 13' 11" x 10' 7" BEDROOM 3 13' 7" x 15' 11" CL MASTER BEDROOM WIC 20' 4" x 18' 0"



2 BEDROOMS 2½ BATHROOMS

| AREA | SQ FT | SQ M |
|----------|-------|-------|
| INTERIOR | 1,922 | 178.6 |
| TERRACE | 131 | 12.2 |
| TOTAL | 2,053 | 190.8 |

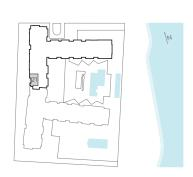


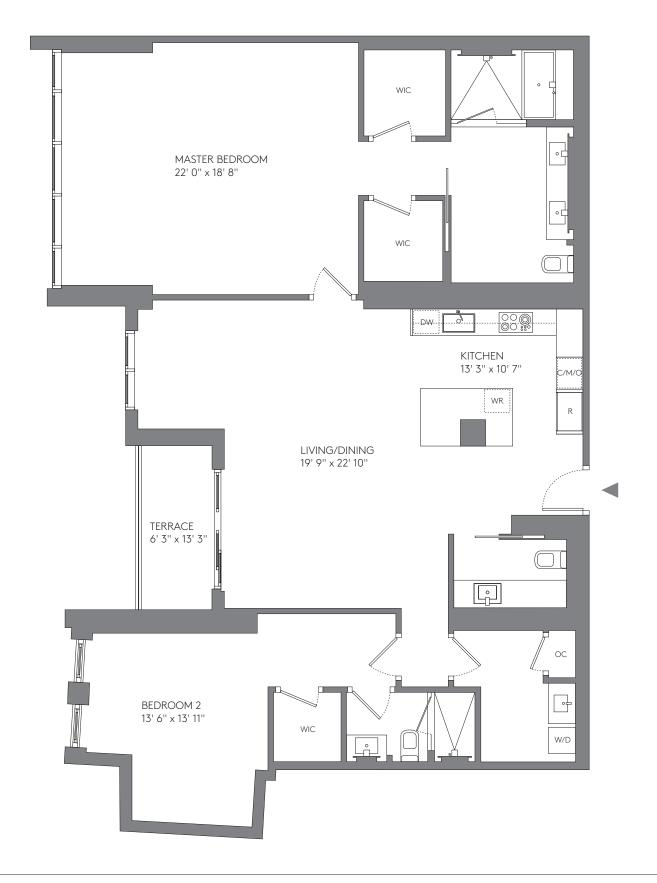




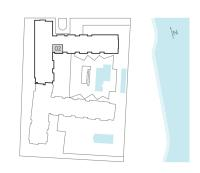
2 BEDROOMS 2½ BATHROOMS

| AREA | SQ FT | SQ M |
|----------|-------|-------|
| INTERIOR | 1,965 | 182.6 |
| TERRACE | 84 | 7.8 |
| TOTAL | 2,049 | 190.4 |





| AREA | SQ FT | SQ M |
|----------|-------|-------|
| INTERIOR | 1,593 | 148.0 |
| TERRACE | 262 | 24.3 |
| TOTAL | 1.855 | 172.3 |

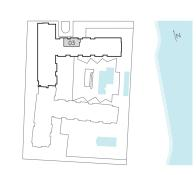


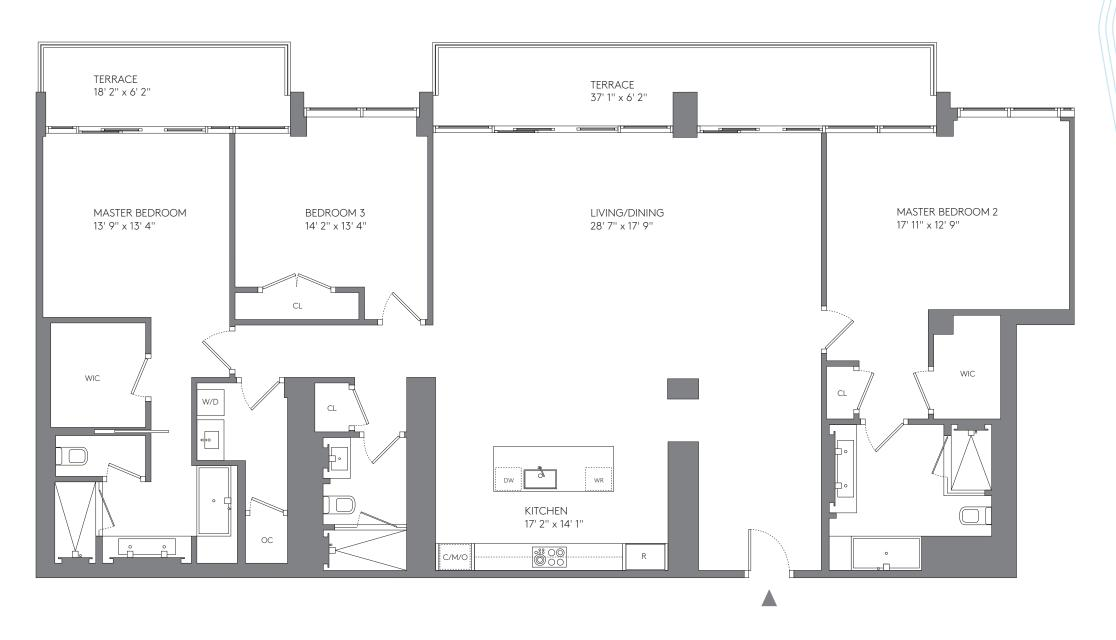




HOTEL & HOMES
Smith backs

| AREA | SQ FT | SQ M |
|----------|-------|-------|
| INTERIOR | 2,448 | 227.4 |
| TERRACE | 394 | 36.6 |
| TOTAL | 2 842 | 264.0 |



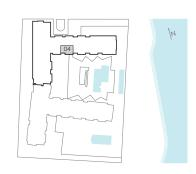


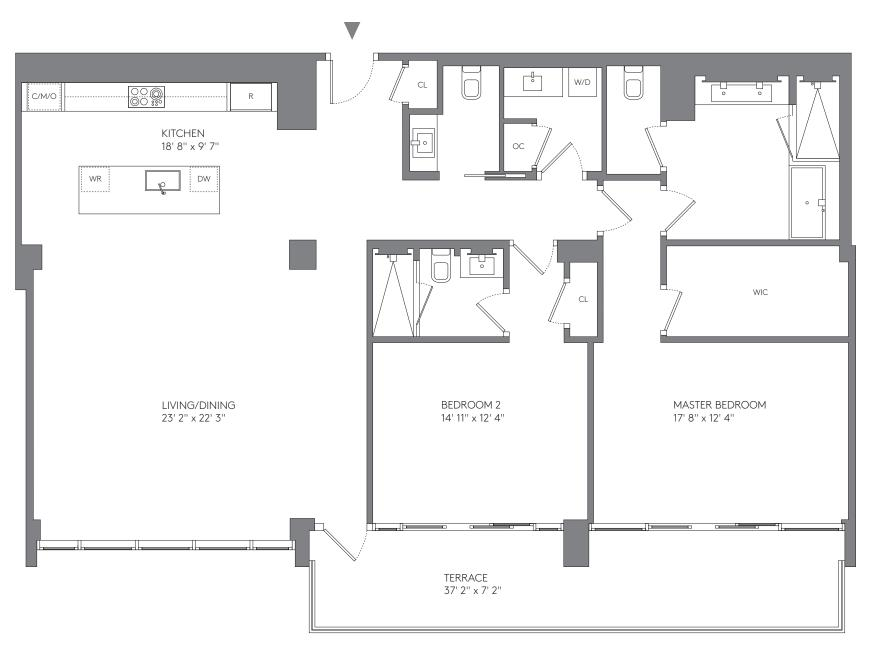


1 1704

HOTEL & HOMES
Struttly basely

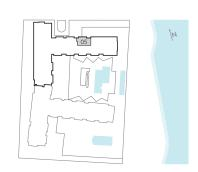
| AREA | SQ FT | SQ M |
|----------|-------|-------|
| INTERIOR | 1,928 | 179.1 |
| TERRACE | 262 | 24.3 |
| TOTAL | 2,190 | 203.4 |

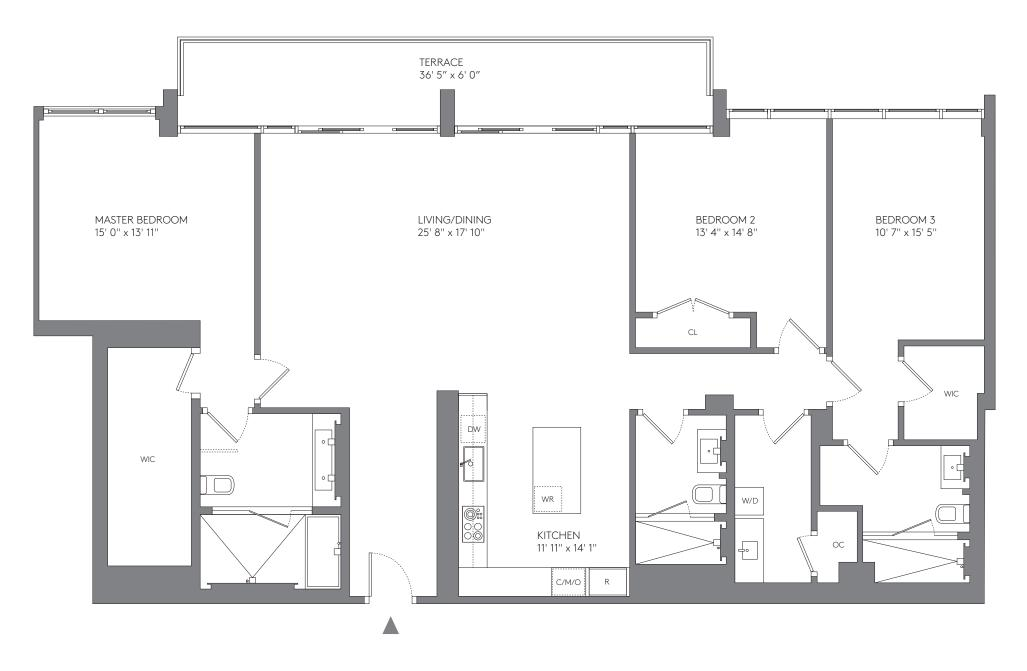






| AREA | SQ FT | SQ M |
|----------|-------|-------|
| INTERIOR | 2,149 | 199.6 |
| TERRACE | 262 | 24.3 |
| TOTAL | 2 411 | 223.9 |

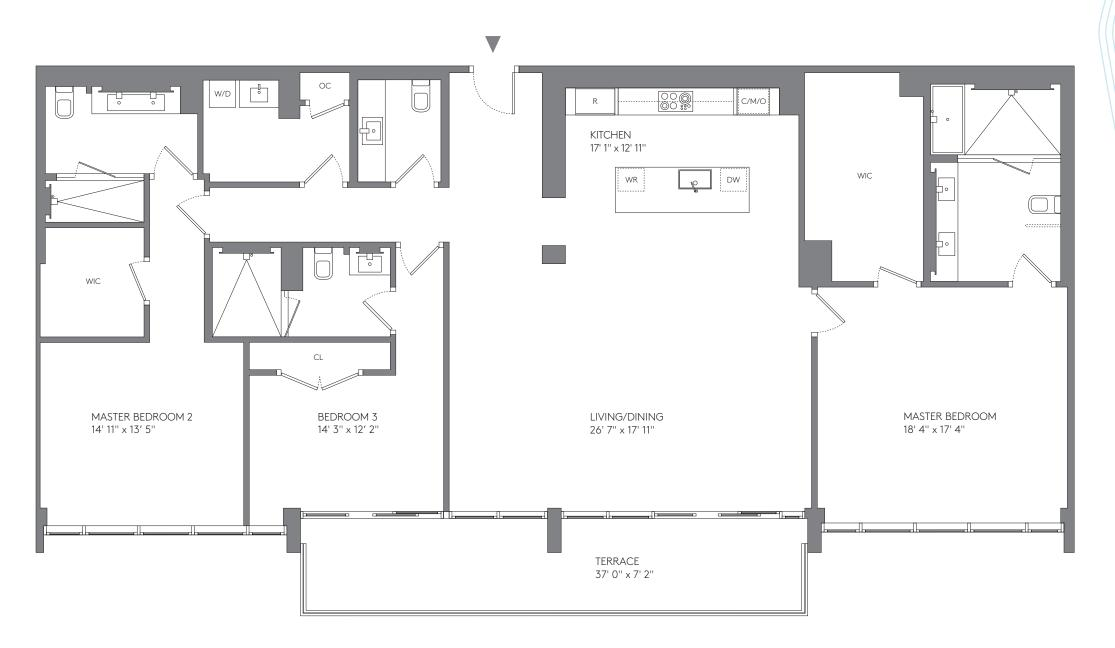






| AREA | SQ FT | SQ M |
|----------|-------|-------|
| INTERIOR | 2,552 | 237.1 |
| TERRACE | 262 | 24.3 |
| TOTAL | 2 814 | 261.4 |

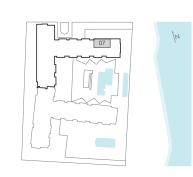


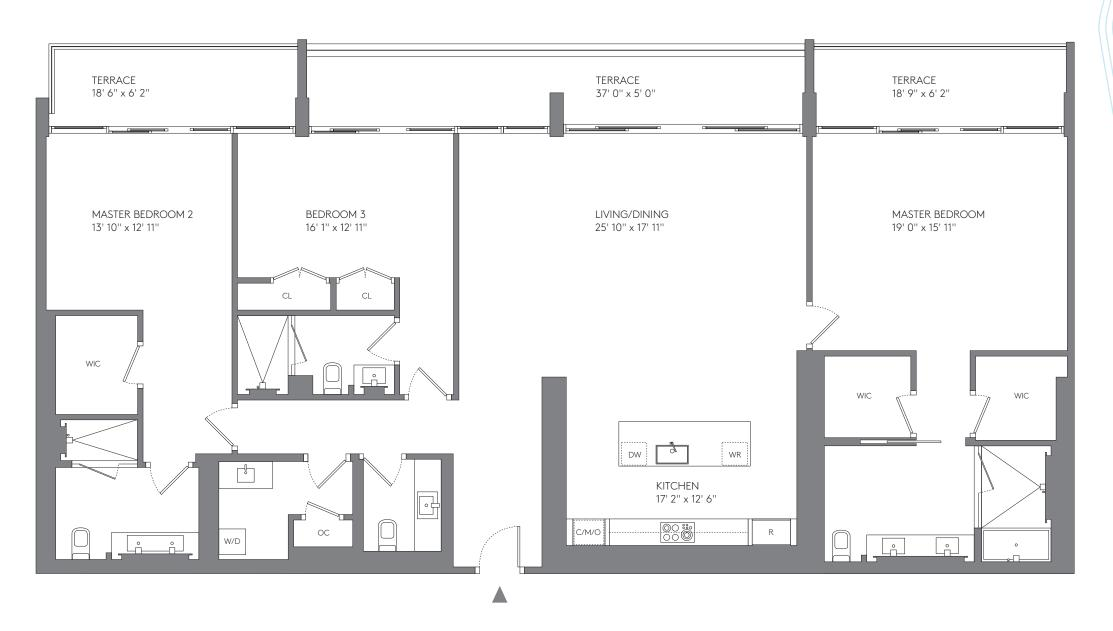






| AREA | SQ FT | SQ M |
|----------|-------|-------|
| INTERIOR | 2,529 | 235.0 |
| TERRACE | 536 | 49.8 |
| TOTAL | 3 045 | 284.8 |



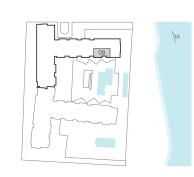


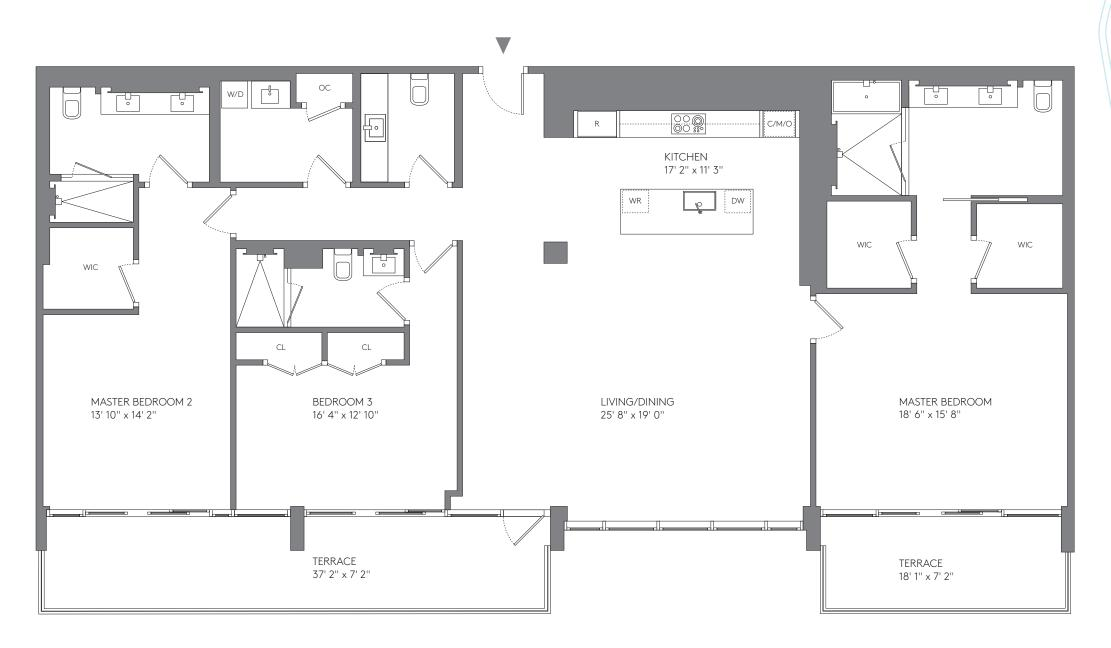


1 1708

HOTEL & HOMES
Sprutth beach

| AREA | SQ FT | SQ M |
|----------|-------|-------|
| INTERIOR | 2,543 | 236.3 |
| TERRACE | 392 | 36.4 |
| TOTAL | 2,935 | 272.7 |



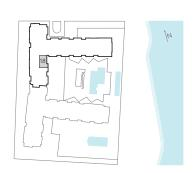


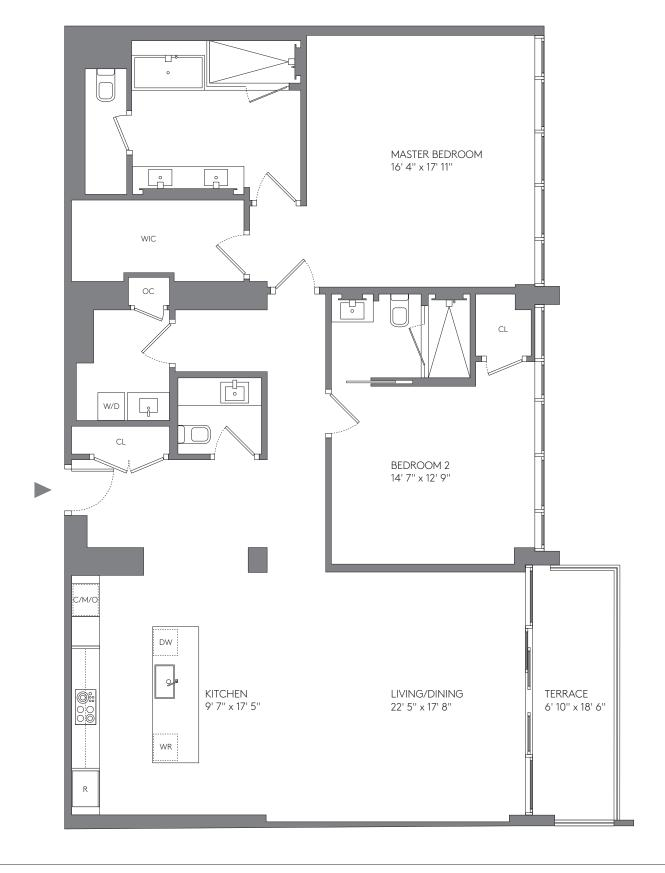


1718

2 BEDROOMS 2½ BATHROOMS

| AREA | SQ FT | SQ M |
|----------|-------|-------|
| INTERIOR | 1,922 | 178.6 |
| TERRACE | 131 | 12.2 |
| TOTAL | 2,053 | 190.8 |







1 BEDROOM 2 BATHROOMS DEN

| AREA | SQ FT | SQ M |
|----------|-------|-------|
| INTERIOR | 1,815 | 168.6 |
| TERRACE | 415 | 38.6 |
| TOTAL | 2,230 | 207.2 |



